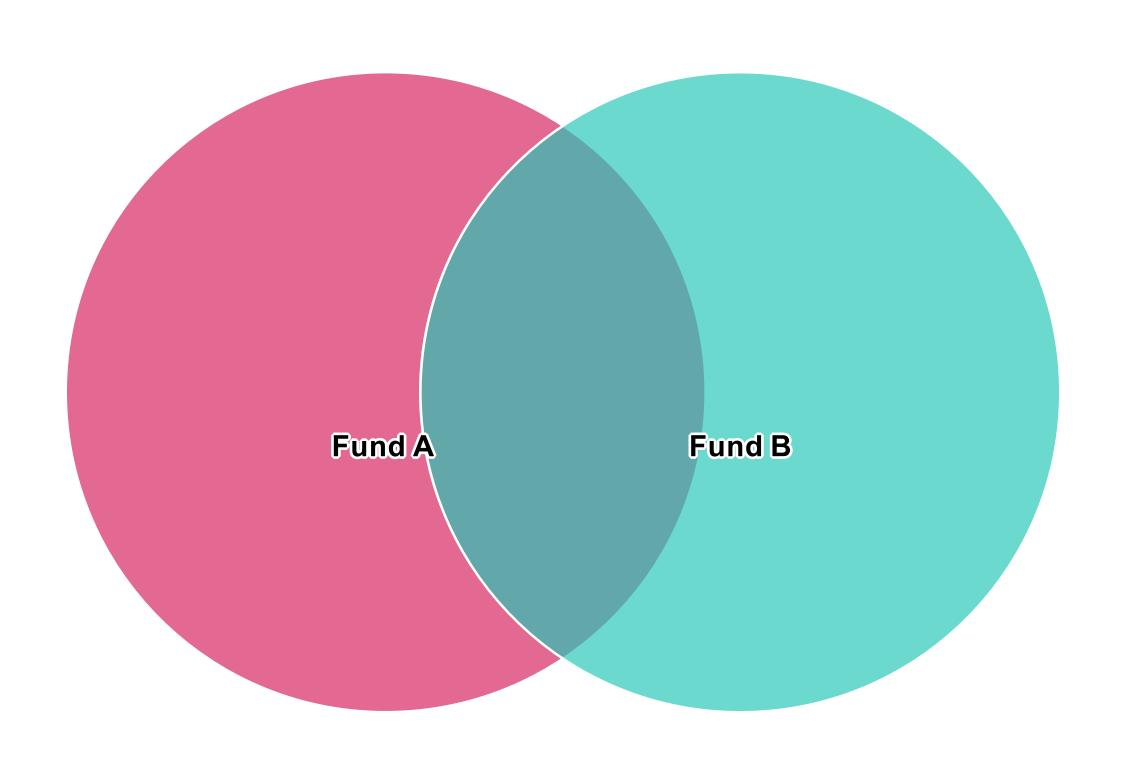
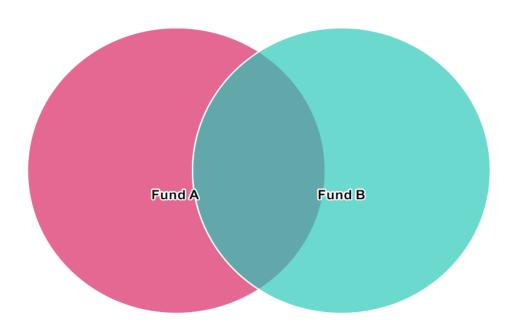
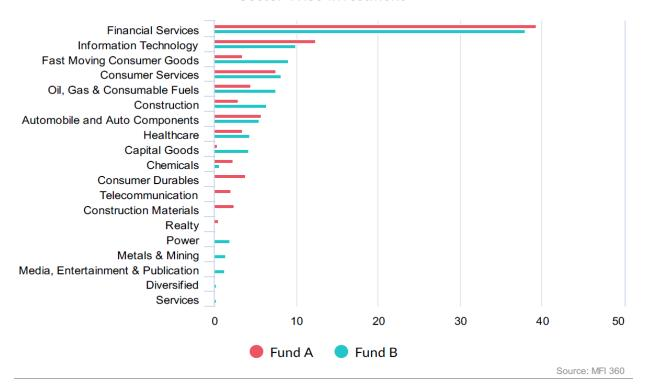
Overlap by 36.6189 %



Overlap by 36.6189 %



Sector Wise Investment





Sector Detail

Sector Details				
Company Name	Sector Name	Fund A (%)	Fund B (%)	Overlap (%)
Housing Development Finance Corporation Ltd. (HDFC Ltd.)	Financial Services	2.4969	7.9187	2.4969
Larsen & Toubro Ltd.	Construction	2.8917	6.4227	2.8917
Reliance Industries Ltd.	Oil, Gas & Consumable Fuels	4.4897	6.3412	4.4897
HDFC Bank Ltd.	Financial Services	8.1795	5.6312	5.6312
State Bank Of India	Financial Services	2.4889	5.5950	2.4889
ICICI Bank Ltd.	Financial Services	10.0506	5.5307	5.5307
Infosys Ltd.	Information Technology	7.1568	4.5550	4.5550
Bajaj Finance Ltd.	Financial Services	8.5336	2.3405	2.3405
Sun Pharmaceuticals Ind Ltd.	Healthcare	1.4797	1.6190	1.4797
Mahindra & Mahindra Ltd.	Automobile and Auto Components	2.9994	1.3135	1.3135
Hindustan Unilever Ltd.	Fast Moving Consumer Goods	1.4699	1.1399	1.1399
Siemens Ltd. Tata Consumer Products Ltd.	Capital Goods	0.3437	1.5032 0.9496	0.3437
Gland Pharma Ltd.	Fast Moving Consumer Goods Healthcare	0.4690	0.7155	0.4120
Tata Motors Ltd.	Automobile and Auto Components	0.4690	2.0403	0.4690
Samvardhana Motherson International Ltd. (Erstwhile Motherson Sumi Systems Ltd.)	Automobile and Auto Components	0.1499	0.9834	0.1499
Divi Laboratories Ltd.	Healthcare	0.5279	0.3955	0.3955
Tata Consultancy Services Ltd.	Information Technology	4,4540	0.2639	0.2639
Asian Paints Ltd.	Consumer Durables	1.9844		
Titan Company Ltd.	Consumer Durables	1.7761		
Bharti Airtel Ltd.	Telecommunication	2.0670		
Ambuja Cements Ltd.	Construction Materials	0.4623		
Ultratech Cement Ltd.	Construction Materials	1.9440		
DLF Ltd.	Realty	0.4917		
NHPC Ltd.	Power		0.1656	
National Thermal Power Corporation Ltd.	Power		1.2527	
Power Grid Corporation Of India Ltd.	Power		0.5200	
Steel Authority Of India Ltd.	Metals & Mining		0.6566	
Tata Steel Ltd.	Metals & Mining		0.7500	
Zee Entertainment Enterprises Ltd.	Media, Entertainment & Publication		1.2286	
3M India Ltd.	Diversified		0.2177	
Interglobe Aviation Ltd.	Services		0.1948	
Apollo Hospitals Enterprise Ltd.	Healthcare	0.6096		
Cholamandalam Investment & Finance Company Ltd.	Financial Services	0.9801		
Cipla Ltd.	Healthcare	0.4075		
Nestle India Ltd.	Fast Moving Consumer Goods	1.5046		
Pidilite Industries Ltd.	Chemicals	1.9200		
SRF Ltd.	Chemicals	0.3604		
Kotak Mahindra Bank Ltd.	Financial Services	4.5020 0.9694		
Info Edge (India) Ltd. Maruti Suzuki India Ltd.	Consumer Services	1.8908		
Bajaj Finserv Ltd.	Automobile and Auto Components Financial Services	2.0437		
Avenue Supermarts Ltd.	Consumer Services	6.5936		
Larsen & Toubro Infotech Ltd.	Information Technology	0.7785		
Motherson Sumi Wiring India Ltd.	Automobile and Auto Components	0.4598		
ABB India Ltd.	Capital Goods		0.9289	
Bajaj Auto Ltd.	Automobile and Auto Components		0.5805	
Bank Of Baroda	Financial Services		1.1579	
Bharat Petroleum Corporation Ltd.	Oil, Gas & Consumable Fuels		0.2640	
Linde India Ltd.	Chemicals		0.6516	
Britannia Industries Ltd.	Fast Moving Consumer Goods		0.4419	
Coal India Ltd.	Oil, Gas & Consumable Fuels		0.8793	
Dr Reddys Laboratories Ltd.	Healthcare		0.4688	
EIH Ltd.	Consumer Services		1.3842	
Zensar Technologies Ltd.	Information Technology		0.2605	
Hero Motocorp Ltd.	Automobile and Auto Components		0.3590	
The Indian Hotels Company Ltd.	Consumer Services		3.3604	
ITC Ltd.	Fast Moving Consumer Goods		4.8677	
Marico Ltd.	Fast Moving Consumer Goods		0.3926	
Max Financial Services Ltd.	Financial Services		0.5460	
Pfizer Ltd.	Healthcare		0.1068	
Torrent Pharmaceuticals Ltd.	Healthcare		1.0055	
Axis Bank Ltd.	Financial Services		3.8361	
HCL Technologies Ltd.	Information Technology		3.8172	
Wipro Ltd. Codesi Consumer Products Ltd.	Information Technology		0.3149	
Godrej Consumer Products Ltd. Honeywell Automation India Ltd.	Fast Moving Consumer Goods Capital Goods		1.3046	
GE T&D India I td.	Capital Goods Capital Goods		0.4568	
GE 1&D India Ltd. United Spirits Ltd.	Fast Moving Consumer Goods		0.4568	
Chalet Hotels Ltd.	Consumer Services		2.5132	
Bosch Ltd.	Automobile and Auto Components		0.1871	
SBI Cards & Payment Services Pvt. Ltd.	Financial Services		2.6148	
Tech Mahindra Ltd.	Information Technology		0.7084	
Bandhan Bank Ltd.	Financial Services		0.3948	
SBI Life Insurance Company Ltd.	Financial Services		1.0921	
ICICI Lombard General Insurance Company Ltd.	Financial Services		0.4411	
HDFC Life Insurance Company Ltd.	Financial Services		0.7822	
Zomato Ltd.	Consumer Services		0.9090	



Similarity_Measurement_Fund 5 Years Return (%) Axis Flexi Cap Fund Equity Flexi Cap Fund Open Ended 1.8200 66.8962 -8.2235 10.9034 11.4240 11.5638 IDBI Focused 30 Equity Fu Open Endec 2.5300 64.2224 1.8644 14.3102 8.6649 8.7493 Focused Fund Union Largecap Fund Large Cap Fund Open Ended 2.6000 64.0252 -0.0610 12.9895 8.9457 9.2337 UTI S&P BSE Sensex Index Fund 63.3198 Open Ended HDFC Index Fund - S&P BSE SENSEX Plan Index Funds 0.4000 63.3125 5.6614 13.6768 12.7045 14.8071 UTI S&P BSE Sensex ETF Other ETFs - Others Open Ended 0.0700 63.3098 6.0668 14.2445 13.2319 13.5310 SBI S&P BSE Sensex ETF Other ETFs - Others Open Ended 0.0690 63.3096 6.0651 14.2368 13.2214 13.5977 ICICI Prudential S&P BSE Sensex ETI 16.6437 Nippon India Index Fund - S&P BSE Sen Other Index Funds Open Ended 0.7700 63.3072 5.3848 13.6304 12.3926 9.3583 Kotak S&P BSF Sensex FTI ETFs - Other 0.2800 63.3027 5.8662 13 9971 12.9923 10.7608 Aditya Birla Sun Life S&P BSE Se Other ETFs - Others Open Endec 0.0800 63.3012 6.0620 14.2136 10.6747 12.1067 HDFC S&P BSE SENSEX ET ETFs - Others 0.0500 63.2997 14.2284 13.2238 14.5112 Nippon India ETF S&P BSE Sensex ETFs - Others ICICI Prudential S&P BSE Sensex Index Fund Other Index Funds Onen Ended 0.2900 63.2924 5.7265 13.9525 12.6890 13.0753 LIC MF S & P BSE Sensex ETF Other ETFs - Others Open Ended 0.1000 63.2667 6.1128 14.1937 13.2280 13.7311 TATA S&P BSE SENSEX INDEX FUND 0.5800 63.2177 5.5300 13.0546 12.3062 15.4465 IDFC S&P BSE Sensex ETF Other ETFs - Others Open Ended 0.3500 63.0279 5.6956 13.8462 12.944 13.9436 DSP Nifty 50 Index Fund 0.3800 61.7360 5.6315 13.9878 14.5533 Edelweiss Large Cap Fund Equity Large Cap Fund Open Ended 2.5000 58.7647 3,4722 13.6583 10.8231 13.3939 HDFC Top 100 Fund Large Cap Fund Open Ended 1.7000 58.2375 10.5330 13.9648 9.7694 18.7291 Nippon India Quant Fund 0.9200 57.8539 17.2813 10.1989 Navi Nifty 50 Index Fund Other Index Funds Open Ended 0.2700 57.2674 5.6199 8.8435 Motilal Oswal Nifty 50 ETF Other ETFs - Others Open Ended 0.0500 57.1909 6.1272 14.4203 12.2040 10.0332 0.5000 57.1799 13.9245 Motilal Oswal Nifty 50 Index Fund(MOFNIFTYS Other Index Funds Open Ended 5.4709 0.3000 14.2793 LIC MF Nifty 50 ETF Othe ETFs - Others Open Ended 0.1000 57.1715 6.0571 14.5827 12.4169 13.4417 HDFC Index Fund-NIFTY 50 Plan Other Index Funds Open Ended 0.4000 57.1649 5.5975 14.0352 11.9608 14.5284 Nippon India Index Fund - Nifty 50 Plan Other Index Funds Open Ended 0.6500 57.1593 5.0323 13.2664 11.2007 9.3063 Indiabulls Nifty50 Exchange Traded Fund ETFs - Others 0.5300 57.1528 5.8409 14.7964 UTI Nifty 50 ETF Other ETFs - Others Open Ended 0.0700 57.1516 6.0287 14.5340 12.3969 13.3023 Mirae Asset Nifty 50 ETF Other ETFs - Others Open Ended 0.0500 57.1494 6.0353 14.5152 14.5575 CICI Prudential Nifty 50 ETF 0.0500 57.1470 6.0624 14.5776 13.6510 HDFC NIFTY 50 ETF Other ETFs - Others Open Ended 0.0500 57.1466 6.0379 14.5413 12.4155 14.0909 Nippon India ETF Nifty 50 BeES Othe ETFs - Others 0.0500 57.1457 6.0487 14.5744 12.4448 15.7319 Axis NIFTY 50 ETF Other ETFs - Others Open Ended 0.0700 57.1443 6.0370 14.5316 12,4007 13.3782 Aditya Birla Sun Life Nifty 50 ETF ETFs - Others Open Ended 0.0500 57.1437 6.0845 14.5823 12.3365 11.8935 1.9882 Nippon India ETF Nifty Midcap 150 ETFs - Others 0.2100 0.4598 18.3799 0.8000 0.4598 1 1234 15 0448 SBI Nifty Midcap 150 Index Fund Other Index Funds Open Ended 0.9600 0.4598 -1.5070 Aditya Birla Sun Life Nifty Midcap 150 Index Fund Other Index Funds Open Ended 1.0200 0.4598 1.1214 14.2315 ICICI Prudential Nifty Midcap 150 ETF ETFs - Others 0.1500 0.4598 1.9824 20.4050 Other Open Ended Union Small Cap Fund Small cap Fund Open Ended 2.5100 0.4598 -1.3650 26.8966 10.5832 12.9315 Mirae Asset Nifty Midcap 150 ETF ETFs - Others 0.0500 0.4598 9.4655 2.4405 8.1726 12.4272 Motilal Oswal Nifty Midcap 100 ETF Other ETFs - Others Open Ended 0.2000 0.4598 21.9467 Navi Nifty Midcap 150 Index Fund Index Funds Open Ended 1.0100 0.4598 6.6810 Quant Small Cap Fund Small cap Fund Open Ender 2.0400 0.4623 3.7745 50.4952 21.1063 10.9277 Thematic -21.5229 17.2052 Edelweiss Recently Listed IPO Fund Open Ended 2.2700 0.4690 9.9950 HSBC Small Cap Fund Open Ended 1.8500 0.5151 -0.2318 25.9874 9.4788 19.0266 Small cap Fund Quant Mid Cap Fund Mid Cap Fund Open Ended 2.1800 0.8059 12.1655 33,4508 17.9761 12.4712 HDFC Mid-Cap Opportunities Fund Equity Mid Cap Fund Open Ended 1.6000 0.9801 10.6454 23.0452 10.4618 15.8774 Sundaram emerging Small Cap - Series III Others Close Ended 1.3600 1.1414 7.9403 27.9303 14.3890 26.7237 Sundaram emerging Small Cap - Series VI Others 1 3700 1 1420 5 7472 26 7124 19.4150 Sundaram emerging Small Cap - Series IV Equity Others Close Ended 1.3600 1.1426 5.7658 26.5130 14.8266 Aditya Birla Sun Life Nifty Smallcap 50 Index Fund Other Index Funds Open Ended 1.0100 0.2605 -20.1484 0.1445 DSP Small Cap Fund Small cap Fund Open Ended 1.8600 0.2605 -1.1844 27.5911 16.5510 Equity Nippon India Nifty Smallcap 250 Index Fund Other Index Funds Open Ended 1.0400 0.9026 -5.8699 29.4196 Motilal Oswal Nifty Smallcap 250 Index Fund Othe Index Funds Open Ended 1.0300 0.9027 -5.8030 22.9504 22.4468 SBI Nifty Smallcap 250 Index Fund Open Ended Edelweiss Nifty Smallcap 250 Index Fund Index Funds 0.9069 -7.2650 Edelweiss Small Cap Fund Small cap Fund Open Ended 2.1700 0.9289 0.3961 30.9633 25.8662 Sundaram emerging Small Cap - Series III Others Close Ended 1.3600 1.1414 7.9403 27.9303 14.3890 Equity ndaram emerging Small Cap - Series \ 26.7237 Sundaram emerging Small Cap - Series VI Others Close Ended 1.3700 1.1420 5.7472 26.7124 19.4150 Sundaram emerging Small Cap - Series IV Others Close Ended 1.3600 1.1426 5.7658 26.5130 14.8266 Sundaram emerging Small Cap - Series VII Others 1.4000 1.2597 7.3544 26.3658 19.5058 39.1305 2.0430 1.4710 HSBC Small Cap Fund Small cap Fund Open Ended 1.8500 1.4710 -0.2318 25.9874 9.4788 19.0266 Edelweiss Mid Can Fund Mid Can Fund Onen Ender 2.0600 1 4749 1.0439 23.9591 10.9055 11 4079 DSP Nifty Midcap 150 Quality 50 ETF Other ETFs - Others Open Ended 0.3000 1.5223 -8.3128 -8.6311 SP Nifty Midcap 150 Quality 50 Index Fund 1.5223 UTI Nifty Midcap 150 Quality 50 Index Fund Index Funds 0.8700 -8.5210 Open Ended 1.5223 -5.2076 23.3706 8.9206 13.2600

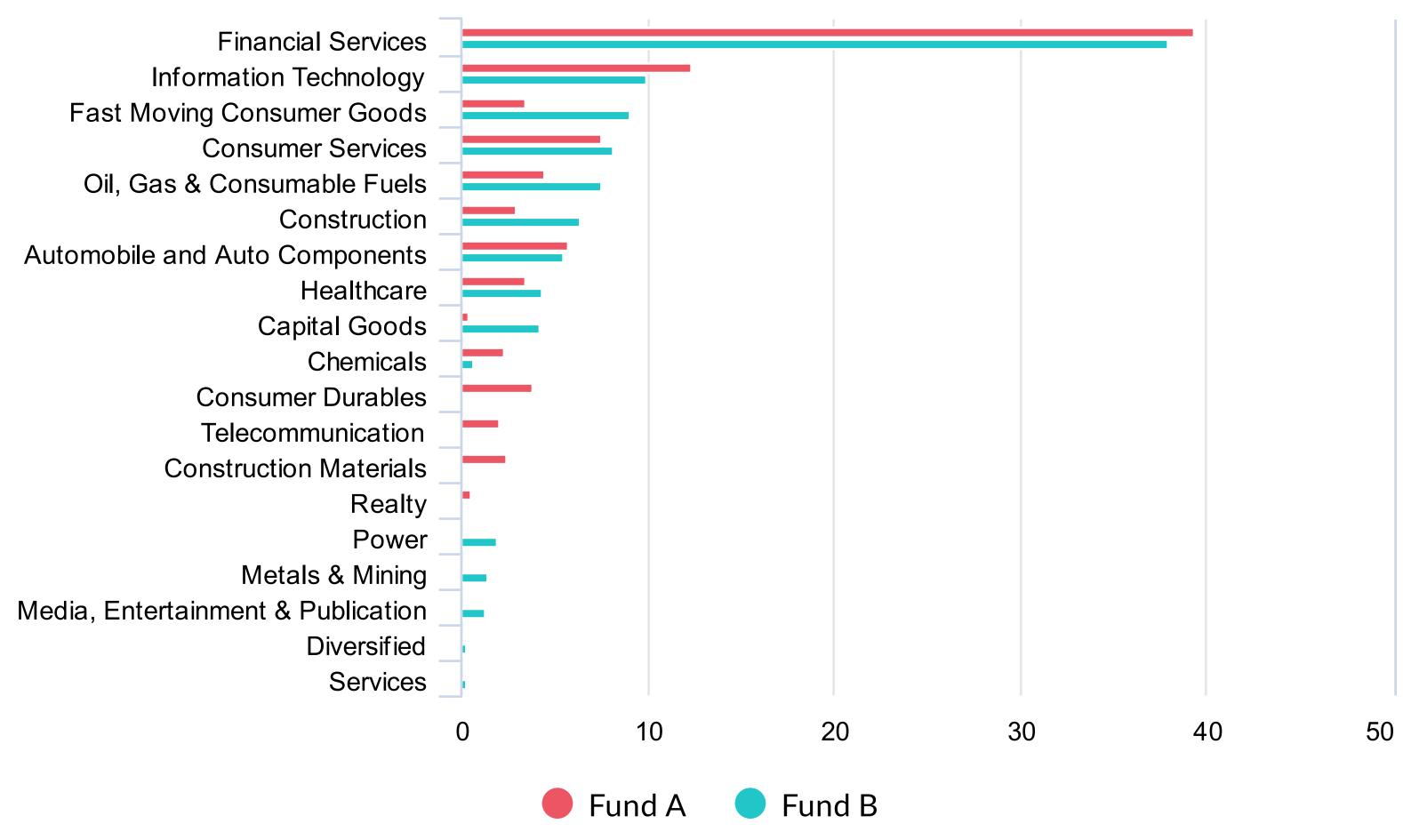
ICRA ANALYTICS AGRIPICA COrporary

ICRA Analytics Limited

All information contained herein is obtained by ICRA Analytics Limited from sources believed by it to be accurate and reliable. Because of the possibility of human or mechanical error as well as other factors, however, all information contained herein is provided 'AS IS' without warranty of any kind. ICRA Analytics adopts all necessary measures so that the information it uses is of sufficient quality and from sources ICRA Analytics considers to be reliable including, when appropriate, independent third-party sources. However, ICRA Analytics is not an auditor and cannot in every instance independently verify or validate information received in preparing this document. All information contained herein must be construed solely as statements of opinion, and ICRA Analytics Limited or its affiliates or group companies and its respective and any of its officers, directors, personnel and employees, disclaim liability to any loss, damage of any nature, including but not limited to direct, indirect, punitive, special, exemplary, consequential, as also any loss of profit in any way arising from the use of this document or its contents in any manner or for any contingency within or beyond the control of, ICRA Analytics or any of its directors, officers, employees, agents, representatives, licensors or suppliers, arising from or in connection with the information contained herein or the use of or inability to use any such information. Opinions expressed in the document are not the opinions of our holding company, ICRA Limited(ICRA), and should not be construed as any indication of credit rating or grading of ICRA for any instruments that have been issued or are to be issued by any entity. The recipient alone shall be fully responsible and / or are liable for any decision taken on the basis of this document and / or the information contained herein.

Click here for third-party disclaimers

Sector Wise Investment



Source: MFI 360